

# **INJURIES IN GREY BRUCE: NON-CANINE ANIMALS**




On average, injuries inflicted by mammals other than dogs (for example, bites, scratches and tramplings) cause 463 emergency department visits, and 14 hospitalizations per year in Grey Bruce.

### **GREY BRUCE RATES HIGHER THAN ONTARIO RATES**

The local rate of emergency department (ED) visits for injuries inflicted by mammals other than dogs is three times as high as the Ontario rate, and the hospitalization rate is 4 times as high.



ED VISITS



HOSPITALIZATIONS

#### Rate 3x as high in Grey Bruce

Rate 4x as high in Grey Bruce



## ADULT FEMALES AT GREATEST RISK

Female residents of Grey Bruce aged 15 and over are at greatest risk of being injured by a non-canine mammal.

### LOCAL ED VISIT RATE HAS INCREASED

The local rate of ED visits for injuries inflicted by non-canine mammals has increased by 27% since 2003-04



#### SOURCES:

#### Ambulatory Visits 2003–2016, Ontario Ministry of Health and Long-term Care, IntelliHEALTH Ontario, Date Extracted: November 26, 2018.

DATA NOTES: Rates refer to age-standardized rates. Averages refer to ten-year averages between 2007-2016 for ED visits and hospitalizations.

